

ACTIVATING AROUND OUR ASSETS



SPEAKERS

L. CARTER
FLORENCE, Meals on
Wheels America—
Arlington, VA

SHARRON CRAWFORD CORLE, Meals on Wheels America – Arlington, VA



Objectives

- 1. Understand the asset mapping process
- 2. Realize the potential of the asset mapping process
- 3. Increase your capacity to do informal planning with asset mapping

Agenda

- 1. Interactive Introductions
- 2. What is asset mapping?
- 3. Community assets
- 4. Gallery Walk
- 5. What to do now?

Interactive Introductions

List program assets:

- Think:
 - People
 - Place in Community
 - Budget
 - Physical space
 - Relationships



At your table

- 1. Identify a scribe
- 2. Introduce yourself and your individual program assets
- 3. Create a table-level group assets on a flip chart

WHAT IS ASSET MAPPING?

Needs vs. Assets Visual Depiction




Kretzmann & McKnight (2003) called it at Capacity Inventory

WHAT ARE YOUR PROGRAM COMMUNITY ASSETS?

Broadly, a community asset is anything that can be used to improve the quality of community life.

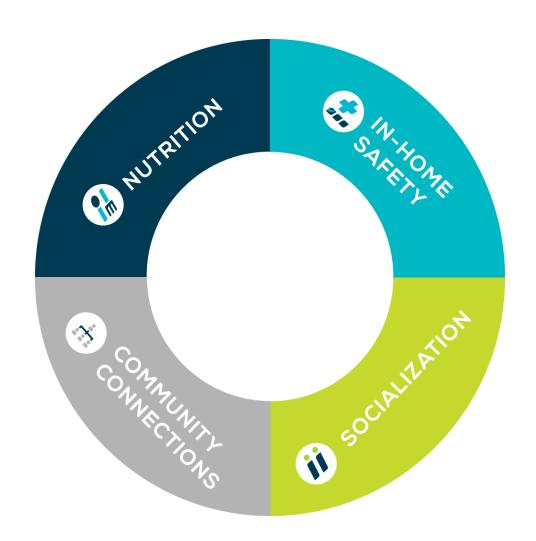
- Person
- Place
- Services
- Programs
- Etc...



BOUNDARY SETTING

- Can be useful to create a frame for your community assets.
- This allows for more targeted strategy building and gap analysis from your map

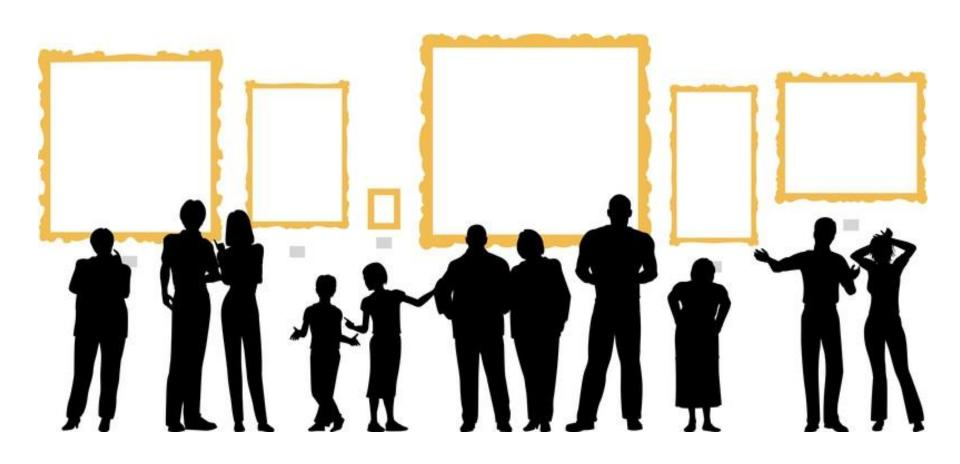
OUR BOUNDARIES FOR TODAY



AS A TABLE

Identify community assets around nutrition, safety, socialization, and other services you offer.

GALLERY WALK



GALLERY WALK



What are the top 3 takeaways from the community asset maps?

WHAT DO YOU DO NOW?

A FEW EXAMPLES

- 1. At the program level, you can do asset mapping with staff back at home to see if you and your staff agree on the key assets of your organization
- 2. At the coalition level, you can walk the group through a community mapping process
- 3. Use during strategic planning to understanding the larger context you are operating in
- 4. Use asset mapping to identify potential and unusual funding sources

TAKE ACTION & CONNECT

Use this time to document one action you are willing to commit to from today's discussion

Make sure you document a contact you want to follow-up with from today's mapping workshop.

Additional Resources

Community Tool Box:

https://ctb.ku.edu/en/table-ofcontents/assessment/assessing-community-needs-andresources/identify-community-assets/main

Evaluation

Please be sure to complete your evaluation in the App!

